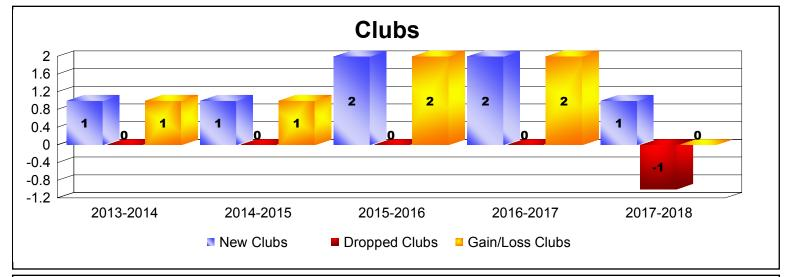
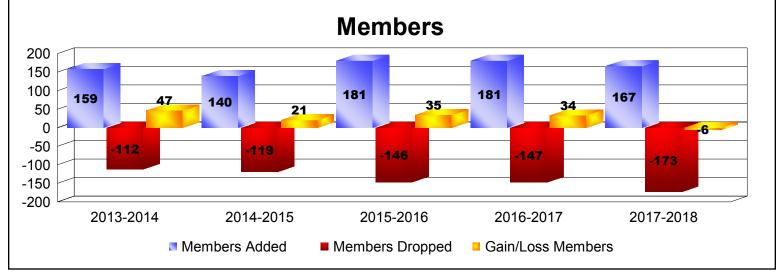
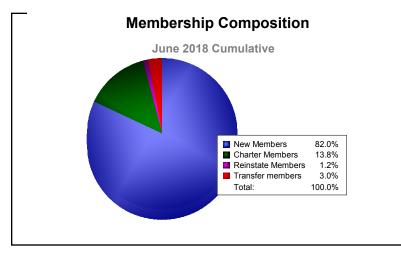
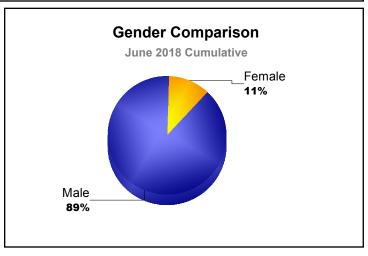
District 111WL As of June 2018 Cumulative

Year	New Clubs	Dropped Clubs	Gain/ Loss Clubs	New Members	Charter Members	Reinstate Members	Transfer Members	Total Member Added	Total Members Dropped	Gain/ Loss Members
2013-2014	1	0	1	129	21	4	5	159	-112	47
2014-2015	1	0	1	110	26	1	3	140	-119	21
2015-2016	2	0	2	126	48	1	6	181	-146	35
2016-2017	2	0	2	130	43	1	7	181	-147	34
2017-2018	1	-1	0	137	23	2	5	167	-173	-6
Average	1	0	1	126	32	2	5	166	-139	26









MBR0065 Page 1 of 1 8/27/2018 9:22:36AM